







Continuous On-line Rotor Flux Monitor: a third generation continuous monitor to find rotor winding shorted turns, during service, in round rotor motors and turbogenerators

The Iris Power FluxTracII-R 4208 technology is a third generation continuous on-line rotor magnetic flux monitoring system that revolutionizes the detection and alarming of the presence of shorted rotor turns in 2 and 4 pole rotors. This system collects and analyzes flux data from any inductive flux probe in real time, providing maintenance staff with the coil location and severity of any shorted turns. Furthermore, the high-speed acquisition, high resolution capability and totally new analysis algorithms allow it to collect and analyze data during normal operation as well as over an entire unit shut-down or startup (with the shaft sync signal connected).

Once configured, the Iris Power FluxTracII-R 4208 requires no user intervention, will alarm when shorted turns are detected, and is ideal for profiling the rotor turn insulation condition before a machine outage or after a refurbishment.

CONTINUOUS ON-LINE FLUX MONITORING G1 Standard FluxProbe Flux Summary Data via MODBUS Protocol Input can be monitored with 1 FluxTracII Alarm Out FluxTrac// Plant SCADA 120/240V Other Machine 50/60 Hz FluxTrac// Iris Remote I/O Module KeyPhasor Plant LAN Connection KeyPhasor Alarm Out G4 G3 Plant LAN RotorFluxPro Iris Instrument Database Plant Computer

FEATURES

- > Accepts signals from Iris Power TFProbe™, Iris Power FFProbe™, as well as other wedge mounted flux probes
- > Inputs for shaft sync sensor (Keyphasor) for slot determination when shorts are detected
- > Monitors up to four machines
- > Provides relay contact to alert user of shorts
- > Storage for base line, latest set of non-alerted measurements and the latest set of alerted measurements
- > Multiple communication ports: USB, Ethernet

- > Measurements can be downloaded, locally or remotely, to a computer with RotorFluxPro™ software
- > Modbus TCP/IP protocol available for built-in server and client capability, for data interchange with third party software
- > User-friendly Windows "-based software for data display
- > Analysis software capable of reading and analyzing data files from other manufacturers' portable instruments



IRIS POWER FFPROBE INSTALLED ON A TURBINE GENERATOR STATOR WEDGE



IRIS POWER TFPROBE INSTALLED ON A TURBINE GENERATOR STATOR TOOTH

SYNCHRONOUS GENERATOR AND MOTOR ROTOR WINDINGS

The insulation in round rotors must withstand severe electrical. mechanical and environmental stresses. Insulation failures can result from many factors including:

- > Mechanical wear, especially that caused by frequent load cycles
- > Distortion, breakage and migration due to centrifugal mechanical loading and thermally induced expansion/ contraction cycles
- > Overheating due to overloading/ over excitation or inadequate or diminished cooling
- > Local overheating at high resistance brazed joints and at shorted turns
- > Contamination in cooling gas or copper dusting resulting in surface tracking between turns or to ground
- > Over-voltages induced from system events or from firing circuits in static exciters

A turn insulation failure can translate into electrical connections between turns, and eventually a catastrophic winding to ground fault.

A turn-to-turn short is the most frequent rotor insulation deterioration mechanism. Turn shorts can result in:

> Thermal imbalance of the rotor leading to mechanical vibrations

- > Magnetic imbalance in the flux resulting in mechanical vibration of the rotor
- > Increased rotor temperature and subsequent insulation degradation
- > Overheating resulting in insulation failure and a ground fault with the potential for a second catastrophic ground fault
- > Inability to reach the rated MVA rating for the machine

Magnetic flux monitoring via permanently mounted air gap flux probes is a proven technology in synchronous machines to determine if turn-to-turn shorts have occured in the rotor winding.

Flux measurement provides the most direct means of monitoring the condition of rotor windings on-line, yielding the information on the integrity of coils' interturn insulation.

This information is critical in planning maintenance, diagnosing abnormal vibrations, and verifying new and rewound rotor integrity.



FFProbe and TFProbe

On-line measurements require the permanent installation of a flux probe on the stator to measure the slot leakage flux. For generators with airgap >50mm, Qualitrol Iris Power provides the foldable FFProbe™ that protrudes into the airgap. An alternative probe is the Iris Power TFProbe, which is a small, thin, flexible, printed circuit board transducer affixed to a tooth of the stator. The dimensions of the TF probe are 12 mm x 25.4 mm x 4 mm. This probe measures the total airgap flux, rather than just the leakage flux as do older style probes. The Iris Power TFProbe is easy to install. Frequently, it can be installed with the rotor still in place!

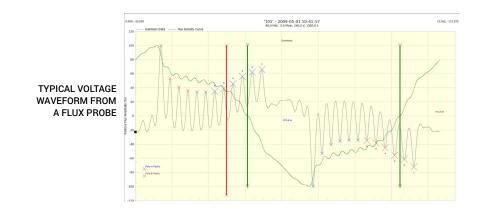
In the case of hydrogen-cooled machines, the leads from the flux probe are routed out of the machine through a hermetically sealed feedthrough. The optional hydrogen penetration kit consists of a comprehensive penetration requiring only 1 hole in the generator casing, nitrogen gas pressure tested to 2700 kPA or 400 PSI.

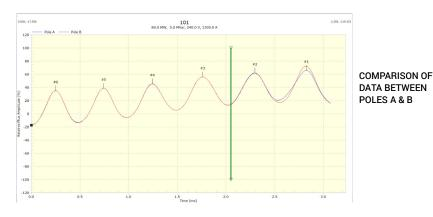
Regardless of the probe technology, data from permanently installed flux probes can be measured continuously on-line with the Iris Power FluxTracII-R 4208. Once the data are acquired, the FluxTracII-R 4208 automatically analyzes the data and compares the flux measurements across various rotor slots to determine if turn shorts are present. An alert is given when shorts are detected.

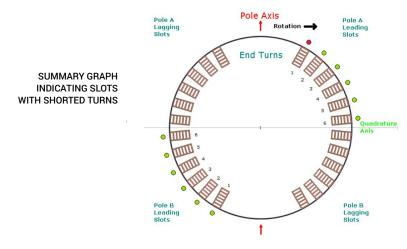


IRIS POWER FLUXTRACII-R 4208 CAPABILITIES

- Instant analysis of all slots in a round rotor winding usually at a fixed operating load
- > Where needed, ability to analyze tests and trend at different loads for a more certain prediction of rotor winding condition
- > Able to perform a spot measurement, or automatically acquire results over days during normal generator load changes, without test operator intervention
- > Works with conventional wedgemounted flux probe, Iris Power FFProbe or the stator toothmounted Iris Power TFProbe, which can often be retrofitted with the rotor in place









Iris Power FluxTracll-R 4208, Iris Power RFAII-R, Iris Power RotorFluxPro, Iris Power TFProbe and Iris Power FFProbe are Trademarks of Qualitrol-Iris Power.

Windows is a registered trademark of Microsoft Corporation in the United States and other countries

GET IN TOUCH

Iris Power

3110 American Drive Mississauga, Ontario Canada, L4V 1T2 Qualitrol Company LLC 1385 Fairport Road Fairport, New York, USA, 14450 +1 905 677 4824 sales.iris@qualitrolcorp.com www.irispower.com www.qualitrolcorp.com